

3A, 45V - 60V Low V_F Trench Schottky Surface Mount Rectifier

FEATURES

- AEC-Q101 qualified
- Patented Trench Schottky technology
- Excellent high temperature stability
- Low forward voltage
- Lower power loss/ high efficiency
- High forward surge capability
- Moisture sensitivity level: level 1, per J-STD-020
- RoHS Compliant
- Halogen-free according to IEC 61249-2-21

			_				_
^	-		~	^	-		c
4	_				T		-

- Low voltage, high freq. inverter
- DC/DC converter
- Freewheeling diodes
- Reverse battery protection
- Car lighting

MECHANICAL DATA

• Case: SOD-123W

- Molding compound meets UL 94V-0 flammability rating
- Terminal: Matte tin plated leads, solderable per J-STD-002
- Meet JESD 201 class 2 whisker test
- Polarity: Indicated by cathode band
- Weight: 0.016g (approximately)

KEY PARAMETERS					
PARAMETER VALUE UNIT					
I _F	3	Α			
V_{RRM}	45 - 60	V			
I _{FSM}	50	Α			
T _{J MAX}	150	°C			
Package SOD-123		23W			
Configuration Single die					









SOD-123W



ABSOLUTE MAXIMUM RATINGS (T _A = 25°C unless otherwise noted)							
PARAMETER	SYMBOL	TSSW3U45H	TSSW3U60H	UNIT			
Marking code on the device		W3U45	W3U60				
Repetitive peak reverse voltage	V_{RRM}	45	60	V			
Reverse voltage, total rms value	$V_{R(RMS)}$	31	42	V			
Forward current	I _F	3		Α			
Peak forward surge current, 8.3ms single half sine-wave superimposed on rated load	I _{FSM}	5	0	А			
Junction temperature	TJ	- 55 to +150		°C			
Storage temperature	T _{STG}	- 55 to +150		°C			

Taiwan Semiconductor

THERMAL PERFORMANCE						
PARAMETER	SYMBOL	TYP	UNIT			
Junction-to-lead thermal resistance	$R_{\Theta JL}$	20	°C/W			
Junction-to-ambient thermal resistance	$R_{\Theta JA}$	75	°C/W			

ELECTRICAL SPECIFICATIONS (T _A = 25°C unless otherwise noted)							
PARAMETER		CONDITIONS	SYMBOL	TYP	MAX	UNIT	
	TSSW3U45H	$I_F = 1A, T_J = 25^{\circ}C$ $I_F = 3A, T_J = 25^{\circ}C$	V _F	0.33	-	V	
	TSSW3U60H			0.39	1	V	
	TSSW3U45H			0.40	0.47	V	
Forward voltage ⁽¹⁾	TSSW3U60H			0.49	0.58	V	
Forward Vollage	TSSW3U45H	I _F = 1A, T _J = 125°C		0.24	-	V	
	TSSW3U60H			0.28	-	V	
	TSSW3U45H	I _F = 3A, T _J = 125°C		0.34	0.44	V	
	TSSW3U60H			0.43	0.52	V	
Reverse current @ rated V _R ⁽²⁾		T _J = 25°C	- I _R	-	1	mA	
		T _J = 125°C		-	50	mA	

Notes:

- 1. Pulse test with PW = 0.3ms
- 2. Pulse test with PW = 30ms

ORDERING INFORMATION					
ORDERING CODE ⁽¹⁾	PACKAGE	PACKING			
TSSW3UxH	SOD-123W	10,000 / Tape & Reel			

Notes:

1. "x" defines voltage from 45V(TSSW3U45H) to 60V(TSSW3U60H)

Fig.2 Typical Junction Capacitance



CHARACTERISTICS CURVES

 $(T_A = 25^{\circ}C \text{ unless otherwise noted})$

Fig.1 Forward Current Derating Curve

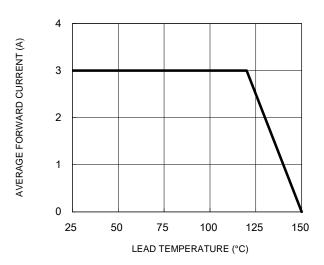


Fig.3 Typical Reverse Characteristics

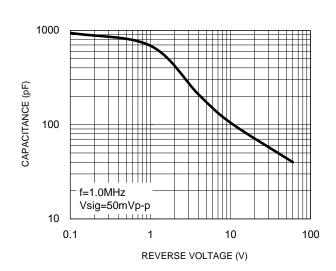
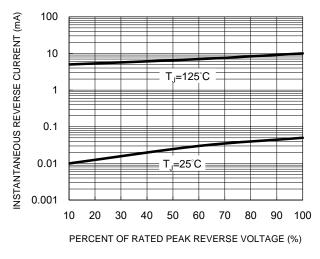


Fig.4 Typical Forward Characteristics



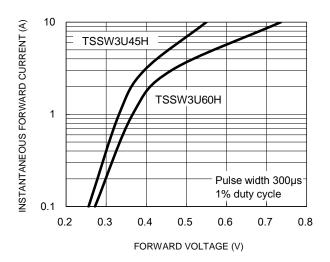
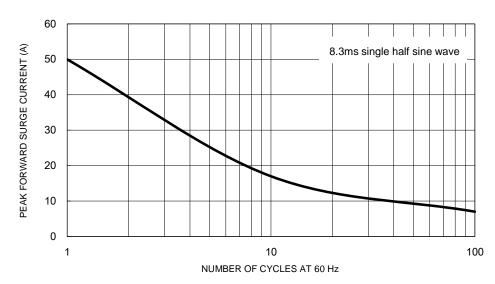


Fig.5 Maximum Non-Repetitive Forward Surge Current

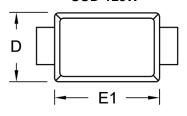


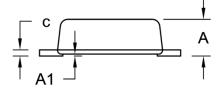


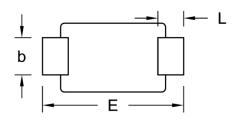
Taiwan Semiconductor

PACKAGE OUTLINE DIMENSIONS

SOD-123W

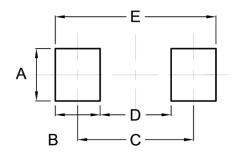






DIM.	Unit	(mm)	Unit (inch)		
DIIVI.	Min.	Max.	Min.	Max.	
Α	0.90	1.02	0.035	0.040	
A1	0.00	0.10	0.000	0.004	
b	0.90	1.05	0.035	0.041	
С	0.10	0.22	0.004	0.009	
D	1.70	1.90	0.067	0.075	
E	3.60	3.80	0.142	0.150	
E1	2.60	2.90	0.102	0.114	
L	0.50	0.85	0.020	0.033	

SUGGESTED PAD LAYOUT



Symbol	Unit (mm)	Unit (inch)	
Α	1.40	0.055	
В	1.20	0.047	
С	3.10	0.122	
D	1.90	0.075	
E	4.30	0.169	

MARKING DIAGRAM



P/N = Marking Code YW = Date Code F = Factory Code



Taiwan Semiconductor

Notice

Specifications of the products displayed herein are subject to change without notice. TSC or anyone on its behalf assumes no responsibility or liability for any errors or inaccuracies.

Purchasers are solely responsible for the choice, selection, and use of TSC products and TSC assumes no liability for application assistance or the design of Purchasers' products.

Information contained herein is intended to provide a product description only. No license, express or implied, to any intellectual property rights is granted by this document. Except as provided in TSC's terms and conditions of sale for such products, TSC assumes no liability whatsoever, and disclaims any express or implied warranty, relating to sale and/or use of TSC products including liability or warranties relating to fitness for a particular purpose, merchantability, or infringement of any patent, copyright, or other intellectual property right.

The products shown herein are not designed for use in medical, life-saving, or life-sustaining applications. Customers using or selling these products for use in such applications do so at their own risk and agree to fully indemnify TSC for any damages resulting from such improper use or sale.